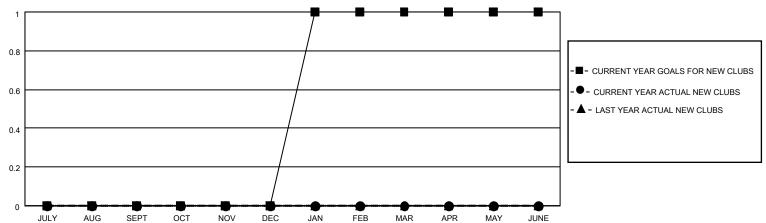
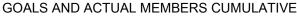
MONTHLY MEMBERSHIP PROGRESS REPORT

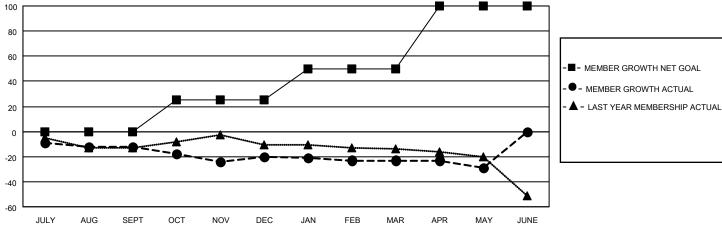
LOCATION ONTARIO District A 9 Results as of: 5/31/2021

Clubs				Members				
	RESULTS FOR	R 2020-2021		RESULTS FOR 2020-2021				
QUARTER	NEW CLUB GOAL	NEW CLUBS	DROPPED CLUBS	QUARTER MEMI	BER GROWTH NET GOAL	MEMBER GROWTH ACTUAL	DROPPED MEMBERS ACTUAL (including transfers)	
JULY/AUG/SEPT	0	0	0	JULY/AUG/SEPT	0	14	22	
OCT/NOV/DEC	0	0	0	OCT/NOV/DEC	25	22	27	
JAN/FEB/MAR	1	0	0	JAN/FEB/MAR	25	6	8	
APR/MAY/JUNE	0	0	0	APR/MAY/JUNE	50	2	8	

GOALS AND ACTUAL NEW CLUBS CUMULATIVE







DROPPED CLUBS: 0		17 CLUBS OF 44 ADDED 1 OR MORE NEW MEMBERS	GENDER DISTRIBUTION MALE 806 (73.21%)		
DROPPED MEMBERS			FEMALE	295 (26.79%)	
DECEASED	12	CLICK HERE FOR CUMULATIVE	TOTAL FAMILY UNIT MEMBERS		202
CLUB CANCELLED	0	MEMBERSHIP DATA			400
OTHER 53			FAMILY MEMBERS PAYING HALF DUES		103
TOTAL	65				